

TC8000 Configuration Matrix

CONFIGURATION OPTIONS:	TC80xx	OPTION	DESCRIPTION
Wireless Option	TC80NX-XXXXXXXXXX	N	WLAN 802.11 a/b/g/n and Bluetooth Low Energy 4.0
RFID	TC80X0-XXXXXXXXXX	0	None
	TC80XH-XXXXXXXXXXX	Н	HF RFID Radio with NFC
Scan Engine	TC80XX-AXXXXXXXXXX	Α	SE965 1D Laser
	TC80XX-1XXXXXXXXX	1	SE4750SR 2D Imager
	TC80XX-2XXXXXXXXX	2	SE4750MR 2D Imager
	TC80XX-3XXXXXXXXX	3	SE4850 2D ERI Imager (Bookable now, ships Dec, 2016)
Camera	TC80XX-X0XXXXXXXX	0	None
	TC80XX-X1XXXXXXXX	1	8MP Color Camera
Display	TC80XX-XX0XXXXXXX	0	Color 4" Diagonal VGA
Memory	TC80XX-XXX0XXXXXX	0	1 GB RAM / 4 GB Flash
	TC80XX-XXX1XXXXXX	1	1 GB RAM / 8 GB Flash
	TC80XX-XXX2XXXXXX	2	2 GB RAM / 16 GB Flash (Available Dec, 2016)
Operating System	TC80XX-XXXXKXXXXX	K	Android
Sensors	TC80XX-XXXXX0XXXX	0	None
	TC80XX-XXXXX1XXXX	1	Accelerometer Only
	TC80XX-XXXXX2XXXX	2	Proximity and Accelerometer
	TC80XX-XXXXX3XXXX	3	Accelerometer, Gyro, Digital Compass
	TC80XX-XXXXX4XXXX	4	Proximity, Accelerometer, Gyro, Digital Compass
Audio	TC80XX-XXXXXX1XXX	1	One Dienlay Side Microphone
	TC80XX-XXXXXX2XXX	2	One Display Side Microphone
Additional Features	TC80XX-XXXXXXXX <mark>0</mark> XX	0	None
	TC80XX-XXXXXXXCXX	С	Condensation Resistant
	TC80XX-XXXXXXXEXX	Е	Expansion Connector Behind Rear Bezel
Custom	TC80XX-XXXXXXXEIN	IN	International
	TC80XX-XXXXXXXENA	NA	North America



TC8000 Configurations Available



SKU Category	Features		
Base	Sensors Accelerometer only		
Condensation Resistant	Includes everything in a base unit as well as: Added sensors		
	Digital compass Gyroscope		
	Added features Condensation resistant desiccant pack		
Premium	Includes everything in a base unit as well as:		
	Added sensors Proximity sensor (2D imager configurations only) Digital compass Gyroscope		
	Added features 8MP camera HF RFID Radio with NFC		
	Increased memory 1 GB RAM / 8 GB Flash or 2 GB RAM / 16 GB Flash (Factory Order, available Dec, 2016)		
Expansion	Includes everything in a premium unit as well as:		
	Added features Expansion connector for 3 rd party hardware modules		



TC8000 Data Capture Methods



TC8000-A
1D Standard Range Laser

Scan Engines

TC8000-A SE965 1D Standard Range Laser

TC8000-1 SE4750 2D Standard Range Imager

TC8000-2 SE4750 2D Medium Range Imager

TC8000-3 SE4850 2D Extended Range Imager (Bookable now, available Dec, 2016)







TC8000-2 Medium Range Imager

TC8000 Accessories Guide



Step 1:Choose a charging method

Cradle options



Single Slot Cradle w/Spare Battery Charger:

CRD-TC8X-2SUCHG-01: Single slot USB Cradle, w/spare battery charging, charges one device and one spare battery.

Allows USB communication to the device with an additional micro-USB cable.

Requires: Power Supply PWR-BGA12V50W0WW, DC Line Cord CBL-DC-388A1-01 and Country Specific 3 wire AC Line Cord.

Additional accessories for single slot cradle



25-124330-01R

Micro-USB to USB Cable for single slot cradle



PWR-BGA12V50W0WW

Level VI AC/DC Power Supply (Brick, replacement for PWRS-14000-148R)

AC Input: 100-240V, 2.4A **DC Output:** 12V, 4.16A, 50W

Requires: DC line cord and Country specific grounded AC line cord.



CBL-DC-388A1-01

DC Line Cord for running the single slot cradles or battery chargers from a single Level VI power supply PWR-BGA12V50W0WW, Level VI replacement for PWRS-14000-148R.



23844-00-00R

US AC line cord, 7.5 feet long, grounded, three wire for power supplies.

Note: additional cradle configurations are available via a custom product request. In addition, spare cradle cups are available as service spare parts.

Choose a charging method

Mount options for single slot cradle



CRD-TC8X-2SUCHG-01: Single slot USB Cradle, w/spare battery charger, allows charging one device and one spare battery. Allows USB communication to the device with an additional micro-USB cable.

Desktop bracket for single slot cradle



BRKT-SCRD-SSDK-01

TC8000 Desk Mounting Bracket for ShareCradle. Allows to install the Single Slot Cradle w/Spare Battery Charger on a flat surface. (i.e. desktop). Includes: Two-slot cradle desk plate for bracket (BRKT-SCRD-SSPL-01) and stands for desk plate (BRKT-SCRD-DKST-01). Requires: Single slot ShareCradle w/spare battery charger.

Choose a charging method

Cradle options



Multi-Slot Cradle options:

CRD-TC8X-5SCHG-01: 5Slot Charge Only Cradle, charges up to five devices.

CRD-TC8X-5SETH-01: 5Slot Ethernet Cradle, charges up to five devices and provides Ethernet communication.

CRD-TC8X-5SC4BC-01: 4Slot Charge Only Cradle with 4Slot Spare Battery Charger, charges up to 4 devices and up to 4 spare batteries on the same cradle.

CRD-TC8X-5SE4BC-01: 4Slot Ethernet Cradle with 4Slot Spare Battery Charger, charges up to 4 devices and up to 4 spare batteries on the same cradle and provides Ethernet communication.

All Cradles Require: Power Supply PWR-BGA12V108W0WW, DC Cord CBL-DC-381A1-01 and Country Specific 3 wire AC Line Cord.

Additional accessories for multi-slot cradles



PWR-BGA12V108W0WW

Level VI AC/DC Power Supply (Brick, Replacement for PWRS-14000-241R)

AC Input: 100-240V, 2.8A **DC Output:** 12V, 9A, 108W

Requires: DC line cord and Country specific grounded AC line cord.



CBL-DC-381A1-01

DC Line Cord for running multi-slot cradles from a single Level VI power supply PWR-BGA12V108W0WW, Level VI replacement for PWRS-14000-241R



23844-00-00R

US AC line cord, 7.5 feet long, grounded, three wire for power supplies.

Note: Additional cradle configurations are available via a custom product request. In addition, spare cradle cups are available as service spare parts.

Choose a charging method

Mount options for multi-slot cradle



CRD-TC8X-5SCHG-01: 5Slot Charge Only Cradle, charges up to five devices.

CRD-TC8X-5SETH-01: 5Slot Ethernet Cradle, charges up to five devices and provides Ethernet communication.

CRD-TC8X-5SC4BC-01: 4Slot Charge Only Cradle with 4Slot Spare Battery Charger, charges up to 4 devices and up to 4 spare batteries on the same cradle.

CRD-TC8X-5SE4BC-01: 4Slot Ethernet Cradle with 4Slot Spare Battery Charger, charges up to 4 devices and up to 4 spare batteries on the same cradle and provides Ethernet communication.

Desktop bracket for multi-slot cradle



BRKT-SCRD-MSDK-01

TC8000 Desk Mounting Bracket for ShareCradle. Allows to install any Multi-Slot cradle on a flat surface. (i.e. desktop). Includes: Multi-Slot cradle desk plate for bracket (BRKT-SCRD-MSPL-01) and stands for desk plate (BRKT-SCRD-DKST-01). Requires: Multi-Slot ShareCradle.


Choose a charging method

Mount options for multi-slot cradle



MAXIMUM DENSITY RACK MOUNTED SOLUTION:

The Rack/Wall Mount Bracket have been optimized to work on a standard 19-inch rack, maximized density. The brackets can also be configured in different angles for maximum flexibility.



Rack/Wall bracket for multi-slot cradle



BRKT-SCRD-SMRK-01

Rack/Wall mounting bracket, allows to install any Single Slot or Multi-Slot cradle on a wall or a 19" IT rack. The bracket also allows to install up to four 4Slot Spare Battery Chargers together on a wall or standard 19" IT rack.

Compatible with all multi-slot cradle options:

CRD-TC8X-5SCHG-01: 5Slot Charge Only Cradle, charges up to five devices.

CRD-TC8X-5SETH-01: 5Slot Ethernet Cradle, charges up to five devices and provides Ethernet communication.

CRD-TC8X-5SC4BC-01: 4Slot Charge Only Cradle with 4Slot Spare Battery Charger, charges up to 4 devices and up to 4 spare batteries on the same cradle.

CRD-TC8X-5SE4BC-01: 4Slot Ethernet Cradle with 4Slot Spare Battery Charger, charges up to 4 devices and up to 4 spare batteries on the same cradle and provides Ethernet communication.

Step 2:

Choose battery / battery charging accessories

Spare Battery options

6700 mAh Battery



BTRY-TC8X-67MA1-01

PowerPrecision+ Spare Lithium Ion battery, 6700 mAh. Advanced new battery technology, provides a higher level of intelligence (State of Charge and State of Health) to deliver maximum performance.

Spare Battery Charging Options:



SAC-TC8X-4SCHG-01

4-slot battery charger, charges four spare batteries.

Requires: Power Supply PWR-BGA12V50W0WW. DC Line Cord CBL-DC-388A1-01 and Country Specific 3 wire AC Line Cord.

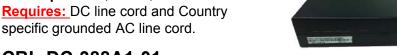
Accessories for 4-slot battery charger:



PWR-BGA12V50W0WW

Level VI AC/DC Power Supply (Brick, Replacement for PWRS-14000-148R)

AC Input: 100-240V, 2.4A DC Output: 12V, 4.16A, 50W Requires: DC line cord and Country



CBL-DC-523A1-01

DC "Y" Line Cord for running two SAC-TC8X-4SCHG-01 battery chargers with a single Level VI power supply PWR-BGA12V108W0WW, Level VI replacement for PWRS-14000-241R.



PWR-BGA12V108W0WW

Level VI AC/DC Power Supply (Brick, Replacement for PWRS-14000-241R)

AC Input: 100-240V, 2.8A **DC Output:** 12V, 9A, 108W

Requires: DC line cord and Country specific

grounded AC line cord.



CBL-DC-388A1-01

DC Line Cord for running the single slot cradles or battery chargers from a single Level VI power supply PWR-BGA12V50W0WW, Level VI replacement for PWRS-14000-148R.



23844-00-00R

US AC line cord, 7.5 feet long, grounded, three wire for power supplies.

Step 2:

Choose battery / battery charging accessories

Mount options for battery charger



RACK/WALL MOUNT BATTERY SOLUTION:

The Rack/Wall Mount Bracket can be used to mount **FOUR 4-slot battery chargers** for a combined charging of 16 batteries on a single bracket.

Rack/Wall bracket for battery chargers



BRKT-SCRD-SMRK-01

Rack/Wall mounting bracket, allows to install any Single Slot or Multi-Slot cradle on a wall or a 19" IT rack. The bracket also allows to install up to four 4Slot Spare Battery Chargers together on a wall or standard 19" IT rack.

Step 3: Choose cables/adapters

Cable / Adapter options

USB/Charging Cable



CBL-TC8X-USBCHG-01

Provides USB communication to the device.

Requires: Power supply PWR-BUA5V16W0WW,

DC Line Cord CBL-DC-383A1-01 and ungrounded country specific AC line cord.

Audio Cables



CBL-TC8X-AUDQD-01

Audio adapter cable, compatible with quickdisconnect wired headsets, for voicedirected picking and PTT applications. Requires: QD headset.



CBL-TC8X-AUDBJ-01

Audio adapter cable, compatible with 3.5mm wired headsets, recommended for PTT applications only.

Requires: 3.5mm headset.

PWR-BUA5V16W0WW



Level VI AC/DC Power Supply (Brick, Replacement for PWRS-14000-249R)

AC Input: 100-240V, 0.6A **DC Output:** 5.4V, 3A, 16W

BUA5V16W0WW, Level VI

Requires: DC line cord and Country specific un-grounded AC line cord.



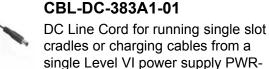
RCH51

Rugged wired headset with quick-disconnect



HSDT-35MM-PTVP-01

Over the ear headset with/MIC and PTT-3.5mm



50-16000-182R

US AC line cord, un-grounded, two-wire.

replacement for PWRS-14000-249R



Step 4:

Choose carrying accessories

Carrying options

Quick-draw Holster



SG-TC8X-QDHLST-01

Soft material holster, side loop accommodates a full sized stylus (SG-TC7X-STYLUS-03).

Requires: Universal belt.

Presentation Holster



SG-TC8X-PMHLST-01

Soft material holster, side loop accommodates a full sized stylus (SG-TC7X-STYLUS-03). Allows to use the device with a wired headset and enables to use the device on free-hands scanning mode.

OR

Requires: Universal shoulder strap or universal belt.



Belt for holster 11-08062-02R

Universal belt for fabric holster.



Shoulder strap WA6010

Universal shoulder strap for fabric holster.



Belt for holster 11-08062-02R

Universal belt for fabric holster.

Step 4:

Choose carrying accessories

Free-hands scanning mode

SG-TC8X-PMHLST-01: Presentation Holster





Step 5:

Choose additional mounting options

TC8000 Mounting accessories for proximity scanning

Desktop Stand



MNT-TC8X-DKPH-01

Un-powered desktop presentation stand. Allows to use the device on a flat surface (i.e. desktop) and allows to use the device on hands-free scanning mode.



decode the barcode

automatically.

Step 5:

Choose additional mounting options

TC8000 Mounting accessories for proximity scanning

Cart Mount



MNT-TC8X-CMKT-01

Un-powered cart mount. Allows installing the TC8000 on carts with up to 2" diameter rail/bar and allows using the device on hands-free scanning mode.

Includes: TC8000 Cart Holder (MNT-TC8X-CTPH-01), RAM Small Tough-Claw with 1" Diameter Ball (MNT-RAM-B400U), RAM Double Socket Arm (MNT-RAM-B201U) and RAM 2.5" Round Ball Base (MNT-RAM-B202U); required for installation.



MNT-RAM-B202U RAM 2.5" Round Ball Base



MNT-RAM-B201U RAM Double Socket Arm



MNT-RAM-B400U RAM Small Tough-Claw with 1" Diameter Ball





The mount signals the TC8000 to activate the proximity sensor for hands-free presentation scanning.

The TC8000 senses that a box has been placed in front of it, using its proximity sensor, and activates the scan engine.

HANDS-FREE SCANNING

Simply pass box in front of the TC8000 and it will decode the barcode automatically. With the user's hands free, they can quickly move from box to box.

Step 5:

Choose additional mounting options

TC8000 Other Mounting accessories

Forklift Mount



Forklift Holder for TC8000

MNT-TC8X-FMKT6-01

Un-powered Forklift Mount. Allows installing the TC8000 on a roll bar or square surface of a forklift and allows to use the device on landscape or portrait mode.
 Includes: Forklift Holder (MNT-TC8X-FLCH-01), Clamp Mount (3PTY-PCLIP-215677) and 6" Pedestal Arm with 90° Offset (3PTY-PCLIP-215885).

MNT-TC8X-FMKT8-01

Un-powered Forklift Mount. Allows installing the TC8000 on a roll bar or square surface of a forklift and allows to use the device on landscape or portrait mode.

Includes: Forklift Holder (MNT-TC8X-FLCH-01), Clamp Mount (3PTY-PCLIP-215677) and 8" Pedestal Arm with 90° Offset (3PTY-PCLIP-215886).



3PTY-PCLIP-215885 6" Pedestal Mount w/90° Offset



3PTY-PCLIP-215886 8" Pedestal Mount w/90° Offset



3PTY-PCLIP-215677 Forklift Clamp Mount



Step 6:Choose other accessories

Additional accessories





